

United States Department of Agriculture Animal and Plant Health Inspection Service



SWELCH

## **Inspection Report**

(b) (6), (b) (7)(C)	Customer ID: (b) (6), (b) (7)(C) Certificate:
	Site: 001 (b) (6), (b) (7)(C)
	Type: FOCUSED INSPECTION Date: 2017

## 2.40(b)(2) DIRECT REPEAT

## ATTENDING VETERINARIAN AND ADEQUATE VETERINARY CARE (DEALERS AND EXHIBITORS).

We verified that the animals cited on the 2017 inspection report needing veterinary evaluation and treatment were addressed by the licensee and the attending veterinarian. While walking through the facility we noticed two animals that are in need of veterinary treatment that the facility had not noticed and was not treating at the time of inspection:


In the area where sick animals were separated from the healthy animals, a beige chinchilla with yellow enclosure tag 126 and yellow 72 was being treated for eye problems by the facility; however we noticed it had a large, reddened, hairless swelling under its chin. While the eye problems had been treated and appeared to be resolving, the abscess is a new problem that had not been noticed and treated by the facility. This swelling are a sign of infection or other health problem and can cause the animal pain and can be contagious to other animals. Consult with the attending veterinarian and treat this animal per the veterinarian's instructions promptly.

#### Indirect Non-compliance:

We noticed a chinchilla's (eartag GROS 139, licensee added yellow tag 143 to enclosure) left eye was crusted shut and had some pale discharge when the licensee handled it. This animal's problem was pointed out to the licensee by inspectors. An eye crusted shut and pale discharge are signs of active eye problems and can be painful and contagious to other animals. Ensure that eye problems are promptly identified in the animals and that they are treated per the attending veterinarian's instructions.

This was a focused inspection of the animals cited on the 2017 inspection report under 2.40 b(2).

Exit interview was conducted with a facility representative.





**Inspection Report** 

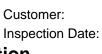
## Additional Inspectors

Moore Chad, Animal Care Inspector

Prepared By: WELCH SCOTT, VMO USDA, APHIS, Animal Care Title: VETERINARY MEDICAL OFFICER 6046 Received By: (b) (6), (b) (7)(C) Title: OWNER Title: OWNER Page 2 of 2



United States Department of Agriculture Cus Animal and Plant Health Inspection Service Insp







# **Animal Inspected at Last Inspection**



Count	Species
000016	CHINCHILLA (DOMESTICATED)
000016	Total








Date and Time:

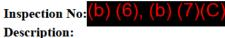


**Description:** Veterinary record for animal with eartag# GROS 639.

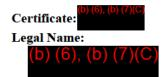





Date and Time:



Description: Record for veterinarian's visit.



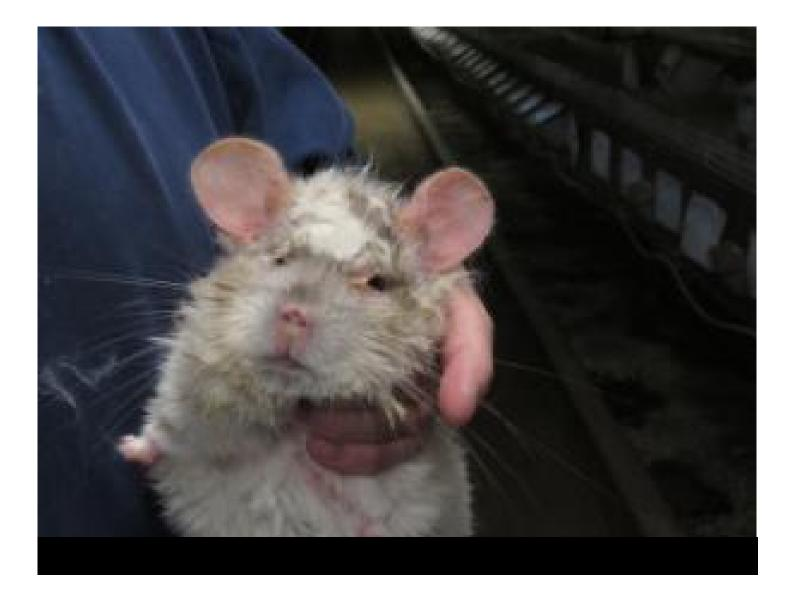


Date and Time:

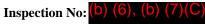


Description: (b) (6), (b) (7)(C) Chinchilla with ID GROS 331; corrected NCI from previous report (evaluated by AV an

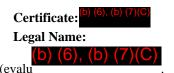




Date and Time:



Description: (b) (6), (b) Chinchilla with no ID (yellow cage tag 144); corrected NCI from previous report (evalu

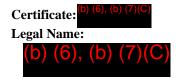




Date and Time:

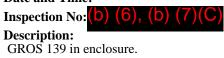


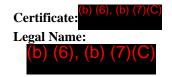
**Description:** GROS 139 in enclosure.





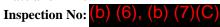
Date and Time:



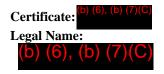




Date and Time:




**Description:** GROS 139 was assigned yellow tag 143 for treatment/vet care identification.






Date and Time:



**Description:** Reddened, hairless swelling on Chinchilla with enclosure tag 72 and 126.





Date and Time:



(6), (b) (7)(C)

Certificate <sup>(b) (6), (b) (7)(C)</sup> Legal Name: (b) (6), (b) (7)(C)

Description: (b) (6), (b) (7)(C) Healed skin for Chinchilla with ID GROS 639; cited on previous report for embedded collar in neck.



Date and Time:



**Description:** Healed skin for Chinchilla with ID GROS 639; cited on previous report for embedded c






Date and Time:



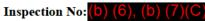


Certificate: Legal Name:

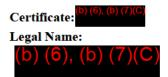
Description: (b) (6), (b) (7)(C) Licensee marked GROS 639 enclosure with yellow tag #147 during inspection for ease of identification.



Date and Time:



**Description:** Record for veterinarian's visit to facility.





CFR : 2.40(b)(2)

#### **Photographer: CHAD MOORE**

Date and Time:



**Description:** GROS 139's left eye had pale discharge in it when licensee handled it.





Date and Time:



**Description:** Chinchilla with open wound on back cited in previous report; under treatment.





Date and Time:



**Description:** Reddened, hairless swelling on Chinchilla with enclosure tag 72 and 126.

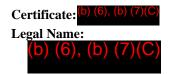




Date and Time:



**Description:** Enclosure markers for Chinchilla with reddened, hairless swelling.





Date and Time:

Inspection No (b) (6), (b) (7)(C)

Certificate: <sup>(b) (6), (b) (7)(C)</sup> Legal Name: (b) (6), (b) (7)(C)

**Description:** Healed skin under chin for Chinchilla with ID GROS 639; cited on previous report for e